

Baseline

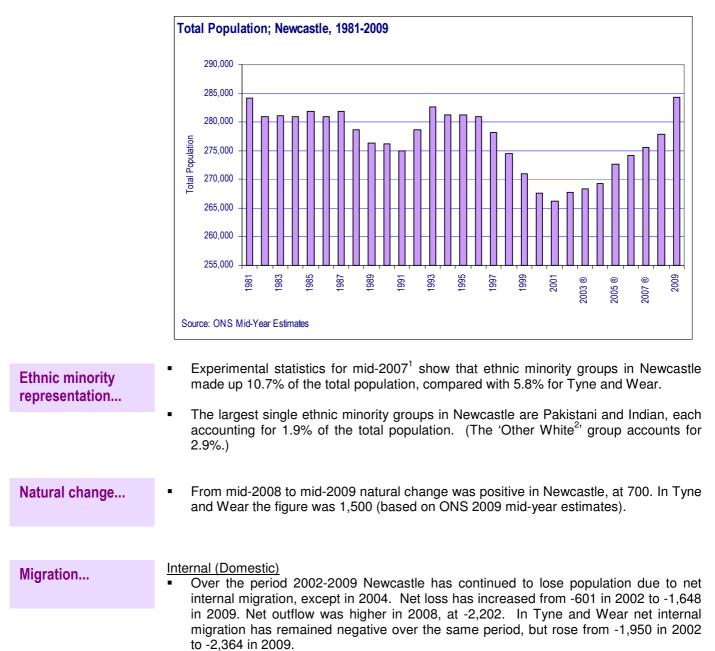
population...

POPULATION IN NEWCASTLE 2009

This bulletin provides a summary of key demographic points for Newcastle upon Tyne

KEY POINTS

• Newcastle's population rose by 6,500 (or 2.3%) in the year to mid-2009, to 284,300. This brings its population back to its 1981 level. Over the same period there was a fall of -4.3% in Tyne and Wear. Over the period 2001-2009 the population in Newcastle grew by 6.8%, faster than growth of 1.8% in Tyne and Wear.



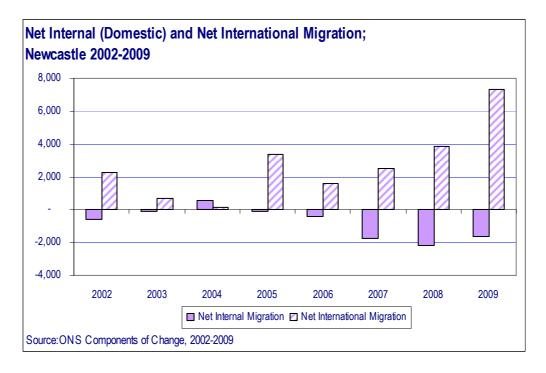
- International
- Net Total International Migration (TIM) was strongly positive in Newcastle in 2009, at 7,330. Net TIM has remained positive in Newcastle throughout the period 2002-2009.

² This refers to those who are neither White British, nor White Irish, but White.



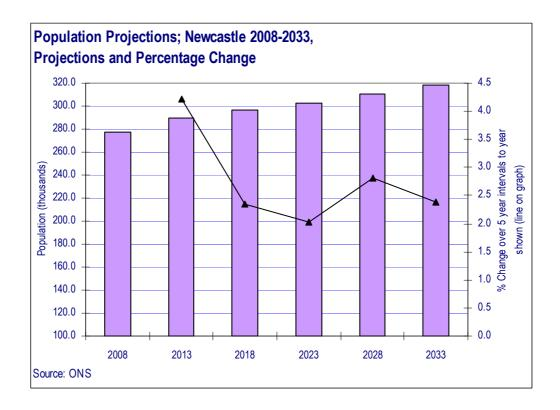
¹ 2008 data are due around July/August 2010

In 2002-03 the number of new National Insurance numbers (NINos) issued to non-UK nationals resident in Newcastle was 1,770. The two main groups represented were Chinese (14.7%) and Indian (7.9%). In 2008-09 there were 4,470 new numbers issued to non-UK nationals, and the main groups were Indian (19.0%) and Chinese (10.5%).



Population projections...

The ONS projected population for Newcastle to 2033 (based on their 2008 Mid-Year Estimates) is 318,200. This is a growth of 14.5% (or 40,400) from 2008. Tyne and Wear is projected to have a 10.3% (or 113,300) growth over the same period.





June 2010